BODY



STREAMLINED SOLUTIONS TO TACKLE COMPLEX BODY IMAGING WITH IMPROVED INTERPRETATION CONFIDENCE





CE





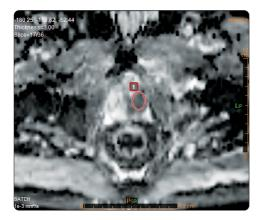


ADC AND DIFFUSION MAPPING

 Automatic production of ADC map as well as the synthetic-b maps

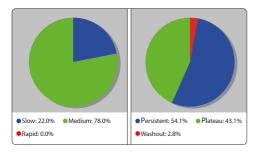
MULTI-PARAMETRIC INTERFACE

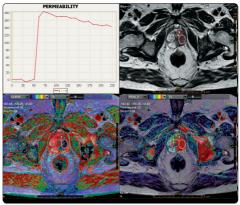
- Automatic computation of the multiparametric perfusion T1 maps
- Display of the kinetic curves



AUTOMATIC CALCULATION OF THE KINETIC DISTRIBUTION

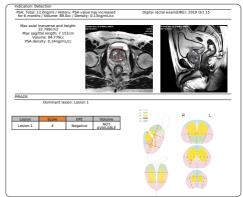
- Enhancement
- Wash-in / Wash-out





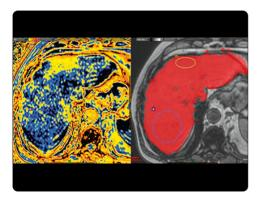
GUIDED & STANDARDIZED REPORT

 Based on the latest versions of the international BI- RADS[®] and PI-RADS classifications



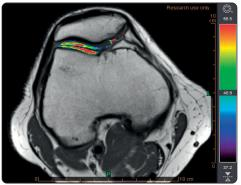
METABOLIC DISORDER

- Quantification of the fat fraction
- Quantification of iron



MSK CARTILAGE

 Automatic computation of the T2 map in order to detect early cartilage lesions



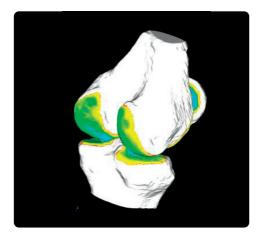
OPTIONAL RESEARCH MODULES

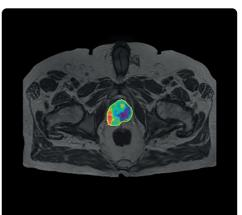
CARTILAGE SEGMENTATION

- Automatic cartilage segmentation
- 3D Visualization of the cartilage thickness
- Analysis of the deterioration

TEXTURE

 Calculation of more than 100 texture parameters for all modalities (MRI, CT-scan, PET)





OLFA MEDICAL®

Our ambition is to innovate and push the boundaries of medical imaging to help preserve life.

Olea Medical[®] offers an advanced solution for the post-processing of MRI and CT images. Olea Sphere[®] 3.0 allows the visualization, processing and analysis of medical images. Our solution assists doctors in their analysis of numerous pathologies by providing instantaneous multi-parametric maps to deliver quantitative and qualitative data.

Today, our technology is used by hundreds of reference sites around the world in both clinical and research use.

REQUEST A LIVE DEMO contact@olea-medical.com

STAY CONNECTED WITH OLEA MEDICAL

in 🕑 🛉 🗖 🧿

www.olea-medical.com

OLEA MEDICAL®

ZI Athelia IV - 93, avenue des Sorbiers 13600 La Ciotat - FRANCE PH +33 4 42 71 24 20 - FX +33 4 42 71 24 27

Olea Sphere*v3.0 and breastscape* v1.0, medical imaging post-processing software, are medical devices manufactured and marketed by Olea Medical*. These medical devices are reserved for health professionals. These software programs have been designed and manufactured according to the EN ISO 13485 quality management system. Read the instructions in the notice carefully before any use. Instructions for Use are available on http://www.olea-medical.com/en/ Manufacturer. Olea Medical* S.A.S. (France).Medical devices Class IaA Notified body: CE 0459 GMED. BI-RADS® ATLAS is a registered trademark of the American College of Radiology (ACR).

All rights reserved. OM-MKT-BODY-OLEASPHERE-V01-EN



